From Sound to Letters

A Synthetic Phonics Approach to Fluent Reading

THE LONG VOWEL BOOK

A Long Vowel First, Phonics-First Approach to Teaching Fluent Reading, Cursive Handwriting and Accurate Spelling.

> The Concepts and Skills of Synthetic Phonics Taught in a Orderly and Logical Sequence

Based on Caroline Yale's Northampton Charts, Mildred McGinnis' Association Method, Priscilla McQueen's Curriculum Design and Ann Hughes Writing Ability.

Rational

Long Vowels First: Unlike most other phonics programs, *From Sounds to Letters* teaches the long vowels first. It does this because the long vowels are easier to discriminate, to hear in words, and to recognize, because the sounds are the same as the letter names. We also teach long vowels first because there are many ways to spell them. The sound $/\bar{a}/$, for example, may be spelled *a* as in *acorn* a_e, as in *tape, ai*_ as in *tail*, and _*ay* as in *day*. The short vowel sound $/\bar{a}/$ is just spelled *a*, as in *hat*. By beginning with long vowels, we are giving the children more time to learn to read and write words that use their various spellings. We want the children to be able to spell and to write as well as they read. We also want them to be able to write as many words they know as possible. The long vowels are much easier for the children to **discriminate**, **isolate**, **retrieve**, and **blend** into syllables and words than the short vowels so it is wise to start with the long vowels. The long-vowel-first approach has proven itself highly effective in hundreds of thousands of classrooms across America for many decades in programs that followed Priscilla McQueen's curriculum design.

Sound Association Picture: *From Sounds to Letters* helps the children associate each spelling by its sound by using a special picture. Each of these pictures, except the long vowel cards, show a picture of a situation in which a sound is being produced, *not* an object that begins with that sound. It also shows the most common spelling of that sound. We teach the children to associate sounds with *actions*, not with objects, so they can recognize sounds anywhere in a word, not just at the beginning.

Cursive Handwriting: Cursive handwriting is taught first because it is a proven aid in preventing problems with reversals. It aids in teaching sounding-out or blending because the letters within words are all connected (threaded together). It eliminates the unnecessary and difficult step from manuscript to cursive. Words are perceived as single units composed of individual connected parts.

Spelling: Oral and written spelling is taught simultaneously with the reading so the children will be able to automatically and accurately write anything they can read. There is no need for separate spelling lessons.

Last edited 6/24/09

Vowel and Consonant Sounds and Spellings Taught in the *Long Vowel Book*

Lesson


- 1. m, ē, s, ee
- 2. t, ea (written upper and lower case b)
- 3. h__, w__ (written letter c)
- 4. f, th, <u>th</u> (written letter d)
- 5. l, d (written letter g)
- 6. r, <u>e_e</u>, z, <u>s</u>
- 7. ī, __ ÿ, īe (written letter j)
- 8. i_e (written letter k)
- 9. igh (written letters o and p)
- 10. n (written letters q and u)
- 11. v (written uppercase letters y and x)
- 12. sh

```
13. ā, ay
```


- 14. a_e, ai___
- 15. b
- 16. ō, _ōw, oe
- 17. o_e, oa___
- 18. g
- 19. y__, 00
- 20. ū, u_e
- 21. __ew, _ue
- 22. <u>y</u>, <u>ï</u>
- 23. er, ir, ur
- 24. p



m M e ee




me




s S

see



See me.



t T meet




Meet me.



e E ea eat meat




See me eat meat.



h H heat meats




He eats meat.



w W we sea seat




We eat meat.




f F feet we seat




We see feet.




th the teeth the feet the teeth




See the seat.



L 1 meal Lee leaf



See the seal.



d D feed weed seed




See me feed the seal.



r R here read hear rear free three




We see the real feet.




z Z freeze sees these



He sees these feet.




i I _y, _ie, tie my fly



We'll fly.

I me my
 free fry fries
 flea fly flies
 tie lie die

5. we we'll
6. I I'll wild sly
7. we'll he'll I'll




i_e ride hide mile He rides a mile.



Lee smiles.

mile smile, smiles, smiled wife wise wide

- 3. size side
- 4. ride, rides hide, hides
- 5. try tries tried
- 6. sea side seaside
- 7. sea weed seaweed



_igh sigh high light




Lee sees the lights.

1. my	might	mile
2. fly	flies	flight
3. side	sigh	sight
4. life	light	lies
5. rise	right	ride
6. tie	ties	tied
7. fr y	fries	fried
8. fire	fight	fright



n N a fire need I'm fine nine line



Lee needs a meal.

1. need neat near Neal 2. fine fight fire find 3. mean, means lean, leans 4. freeze sneeze 5. my mine mind dime 6. team steam street stream night Ι mean

flight I'll mine right I'm lean




v V vine Eve We've seen Eve.



The night flight leaves.

- 1. five hive I've live
- 2. Eve leave we've
- 3. à live alive
- 4. wife wives life, lives
- 5. leaf leaves
- 6. evėn Stevėn
- 7. sevėn

milesreadmightmealsrideneatrealrighthide




sh she sheet shine She shines the light.




The lights shine.

1. she she'll she's sheet

- 2. fine shine nine line
- 3. he he'll he's heat
- 4. we we'll we're we've
- 5. I I'll I'm I've
- 6. lie, lies, lied7. dry, dries, dried
- shewe'vefivesheetI'vehivemeetI'malive



_ay say way hay He may see me.



Ray finds seaweed. He lays the seaweed near the sea. He rides away.


say lay hay 1. way Ray may May 2. ray 3. find mind lined dined weed seaweed 4. sea way away eight 5. **a** 6. weasel frighten frightened light 7. fire firelight 8. night light night light



a_e ate made save late

ai rain snail

She'll wait here.




Eve sees waves. The seaweed sails away. "Ray!" says Eve. "Wait! See the waves."

Ray wades. He saves the seaweed.

1. sail	save	same safe
2. aim	lame	flame shame
3. wave	wait	wade way
4. lay	laid	late lane
5. vane	rain	and
6. ate	hate	snail
7. says	made	Dave


8. saved waved sailed

mine mind find leaf leaves five night light right my fly fry



b B beats blaze ablebite blamebrave wade

Wait by the table.




Ray needs heat. Neal lights a fire. The flames rise. The fire blazes.

Ray lays the seaweed by the fire. The heat dries the seaweed.

1. bee	beat b	eets	beard
2. be	beside	besi	des
3. behind	beneatl	n b <mark>e</mark> tv	veen
4. able	table		
5. near	by	nea	rb <mark>y</mark>
6. bite	bright		
7. blaze	blame	bra	.V <mark>e</mark>

8. haste taste waist waste



ō no so ow throw show oe toe hoe Show me the leaves.



Eve waits beside the fire. She daydreams.


The low flame dies, and Eve sneezes.

"We need heat," she says. "We'll feed the fire."

"No," says Neal. "We're late. So we'll leave.

1. low	slow	flow	blow
2. show	row	throw	snow
3. no	SO	SOW	below
4. day	dream	daydr	eam
5. both	most	don't	won't
6. old	sold	hold	bold
7. t <mark>ai</mark> l	teeth	train	tree
8. toe	doe	hoe	does

9. foldėd weedėd10. four fourth from



o_e home drove hole mole stole

oa____boat coat load road



Ray loads the boat. He says, "I'll row."

Neal says, "We'll both row."

They leave, and Eve rides home alone.

Neal and Ray see Eve ride. Neal waves. He and Ray row the boat home.

bone boat bowl board road rose robe roast hole home hose hoes à àway àlone before stay they won one


6. toad load mole those7. some

stay stays stayed; load loads loadėd float floats floatėd; steal stole stolėn drive drives drove; ride rides rode




g geese gray grow gate grain

The goats go by.




Gail waits beside the road. She rides a gate. She sees goats eat hay. She finds a slow snail beside the gate. She sees geese fly low. They fly away.

- 1. go goat goes goal
- 2. gave gate Gail game
- 3. old sold hold gold golden
- 4. eagle beagle
- 5. grain grains glow glows6. night time nighttime7. day time daytime



yo-yo you year too room soon moon



Gail leaves the gate. She meets Dave.


Dave says, "My tooth seems loose."

He feels the loose tooth.

Gail says, "I feel a loose one, too. Do you see mine?

- 1. food fool
- 2. soon moon noon room
- 3. loose goose moose tooth
- 4. zoo too to do you
- 5. today tonight
- 6. your year yes

7. you'll you're you've



u e mule use fuse

Blow the bugle.

rule fool room use food groom muse



Dave gave Ruth beet seeds.

Ruth sowed the seeds, row by row. She hoed between the rows.

The heat made the leaves dry. They needed rain.

Dave used the hose.

Soon the rain saved the beets. The rain made the leaves green.

1. Ruth rule rude room

- 2. use fuse
- 3. table able beagle bugle

4. so sow snow hoe

5. too tune tube tool6. move



new dew stew grew

ue

blue glue true blow blew glue blue grow grew mow mew



Ruth weeded, and the beets grew.

Soon they seemed the right size. Ruth sold most of the beets. She gave a few to Dave.

Dave ate the beets and the beet greens too.


Dave ate the beets.

Ruth sowed the seeds.

The beets grew.

1. few new news dew 2. grew threw drew 3. stew flew blew blue 4. true glue Sue due 5. green greens |of 6. deer dear hear here 7. two

flygrowthrowstewfliesgrowsthrowsstewsflewgrewthrewstewed



y rainy baby babies See the shiny streets. lazy easy baby hazy



Rainy day,Shady and grayTime to stay home.And read and dream.And wait for the rainto be blown away.

rain, rainy greed greedy
 shade, shady shine, shiny
 baby, babies lady, ladies
 duty, duties ruby, rubies
 safe, safely brave, bravely
 or for store story

7. fairy, fairies navy, navies8. thief field bėlieve blown

blow thief blow safe blew thieve blew safely blown leaves blown safety



- er her herd over tiger
- ir bird fir girl
- ur turn burn nurse

A bird flew higher.



A fir tree grew by a road. The tree was a home for birds.

The mother bird flew away. She needed to find food.

Her babies stayed behind.


One tiny bird tried to fly. He glided to the road below.

A girl was near. She gave the baby bird a ride.

The mother bird returned.

1. low, lower		high, higher		
2. fly, flier		own, owner		
3. her	hurt	hurry	herd	
4. sir	serve	fir	first	
5. girl	shirt	thirty	thirsty	
6. her	were	weren't	word	
7. w a s	w <mark>a</mark> sn't	mother	third	
8. lazy,	lazier,	easy, ea	asier	

shade dirt shine turn
shady dirty shiny return
shadier dirtier shinier returned



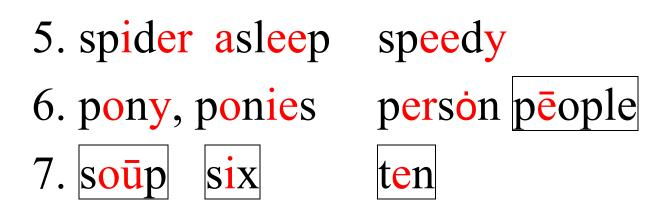
p P pay pipe open sleep ape pole deep sheep

I feel sleepy.



By boat, By train, By a speedy plane, Hurry away To a shiny sea. And soon, Fly again, Ride again, Sail again Home to me.

1.	pay	paid	p <mark>ai</mark> nt	paper
2.	deep	sheep	leap	sleep
3.	play	plane	plate	plain
4.	<u>again</u>	<u>ågainst</u>		



sleep speed pipe prize sleepy speedy wipe surprise sleepier speedier wiped surprised Word List for 1-4

me see meet eat meat he seem sea seat heat eats we the feet teeth

Word List for Lessons 5-8

leaf seal meal feed heel feel weed read Lee free hear three freeze fry my T fly tie these smile wide size wife side wise

Word List for Lessons 9-12

might need she right five near line sigh leave sheet fire nine fine fight rise shine night mine sight ride neat mile we've have

Word List for Lessons 13 – 16

sail bee say and lay save laid be late find away may old show by bite throw made slow wait snail rain beets wave

Word List for Lessons 17 – 20

boat hole gray home road fool food goat go tooth load use Ruth goose gave gold year moon flute you **ZOO** mule too soon

Word List for Lessons 21 – 24

few baby tiny blue lazy new deep sheep turn shiny first grew her rainy shady hurt threw lower girl pipe sleep plane true paper

Correct Order of Sounds

1. m	22. 00
2. ē	23, ū
2. e 3. s	23, u 24. p
4. t	24. p 25. i
5. h	26. c
6. w	27. <u>ng</u>
7. f	28. a
8. th	29. j
9.1	30. o
10. d	31. <u>x</u>
11. r	32. e
12. z	33. ch
13.ī	34. wh
14. n	35u
15. v	36. qu
16. sh	37. ow
17. ā	38. är
18. b	39. aw
19. ō	40. oi
20. g	41.00
21. y	42. <u>s</u>

Notes on this Document

by a Previous Teacher and Ardent Admirer of the Original Open Court Phonics Reading Program June 12, 2009

I prepared this document of excerpts from the original Long-Vowel-First Phonics Reading Program as it left the hands of Priscila McQueen and was subsequently revised by Ann Hughes and others for publication by the Open Court Publishing Company owned by Brouke Carus and his family. There were two distinguishing marks of this program. 1. Long vowels were taught first with most of the consonants. 2. All the sentences and stories were totally decodable without the need of any sight-word instruction.

Several controlled studies over the years, as well as high levels of student success in classrooms of diverse populations across the nation, confirm the overwhelming superiority of the program to produce superb literacy levels. I recommend especially Miss Geraldine Rodgers' 1977-78 oral reading research *Why Jacques, Johann and Jan Can Read*.

It is my sincere hope that curriculum developers will consider the unique properties of this **type of long-vowel-first program** in developing superior readers among ALL students. It has proven particularly valuable in preventing artificially induced whole-word dyslexia in young children. Older students who are victims of sight-words instruction (whole-language, guided-reading, balanced-literacy) will be able to improve their fluency and comprehension by switching from whole-word guessing to accurate phonetic decoding with the use of this long-vowel-first approach.

I should add that one reason for my personal passion for this program is the fact that two of my children learned to read with it. They are both superior readers. I actually taught the entire program to my son in the evenings after school so I am intimately acquainted with the program. I also use it in my daily tutoring because it assures fast and sure progress with every student.

Although the program is - unfortunately - not in publication anymore, all the superior benefits can be achieved with another program which is based on the same underlying linguistic theory and pedagogical processes: *School Phonics* published by Didax.

I will be publishing more information on vowel-first approaches to teaching beginning reading on my web site, <u>www.donpotter.net</u>, as I expand my research into this methodology.

This document was last edited on 6/27/09.

Sounds to Letters

Long Vowel Lessons: Audio Instruction

Lesson/Track Mastered	Pages	Date Introduced	Date
1. m, ē , s, ee	3-5		
2. t, <mark>ea</mark>	6-7		
3. h, w	8-9		
4. f, th, <u>th</u>	10 - 11		
5. l, d	12 - 13		
6. r, <mark>e_e</mark> , z, <u>s</u>	14 - 15		
7. ī, <u> </u> <u> </u> , īe	16 - 17		
8. i_e	18 - 19		
9. igh	20 - 21		
10. n	22 - 23		
11. v	24 - 25		
12. sh	26 - 27		
13. ā, ay	28 - 29		
14. a_e, ai	30 - 32		
15. b	33-35		
16. ō, _ōw, oe	36-38		
17. o_e, oa	39 - 41		
18. g	42 - 44		
19. y, <mark>oo</mark>	45 - 47		
20. ū, u_e	48 - 50		
21. <u>ew, ue</u>	51 - 53		
22. <u>y, ï</u>	54 - 56		
23. er, ir, ur	57-59		
24. p	60-62		